Ealing Virtual School Transition Workbook



Activities and worksheets for Year 6
Looked After Children/Previously Looked
After Children moving to Year 7



January 2021

Children's Services



How to make the best use of the pack



As stated in The Virtual School Transition Guidance document:

'Transition means change and change can be uncomfortable and difficult for us all. ... Change is especially stressful for LAC because it triggers deep rooted feelings of insecurity, instability, loss and separation, which can be experienced as devastating.'

Experience has shown that careful preparation for transition to secondary school for our LAC pupils gives them increased self-assurance, confidence and has long lasting positive effects.

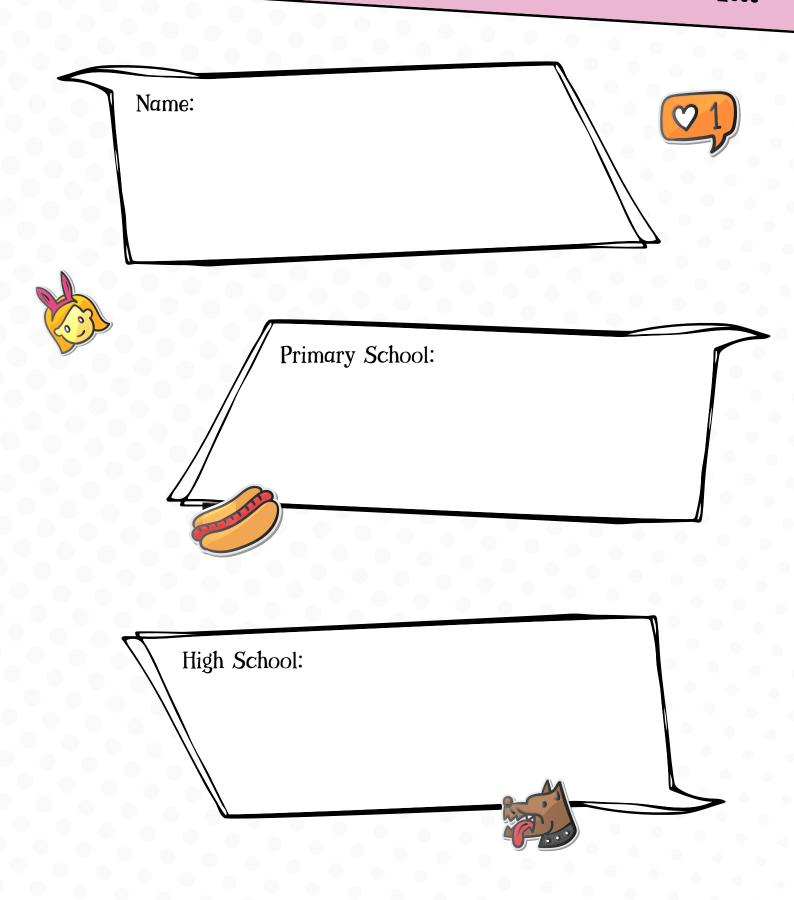
Going in ill-equipped to a Year 7 induction with over a hundred pupils or more can be an overwhelming and somewhat alarming experience for many. This experience is particularly challenging with our LAC children. This transition pack has been designed to help alleviate some of these anxieties.


This pack has been carefully selected by the Year 6 LAC pupils from the Ealing Junior Council and Alison O' Connor, Virtual School Teacher. It contains a variety of activities and worksheets adapted from the Cheshire Transition Pack for vulnerable pupils. The activities that have been chosen should aim to be completed during the Summer Term on either an individual basis, or ideally with a small group of Year 6 pupils at school after SATS.

Please feel free to choose the relevant and appropriate activities that suit your individual child's needs.



Getting ready to transition from Year 6 to High School...



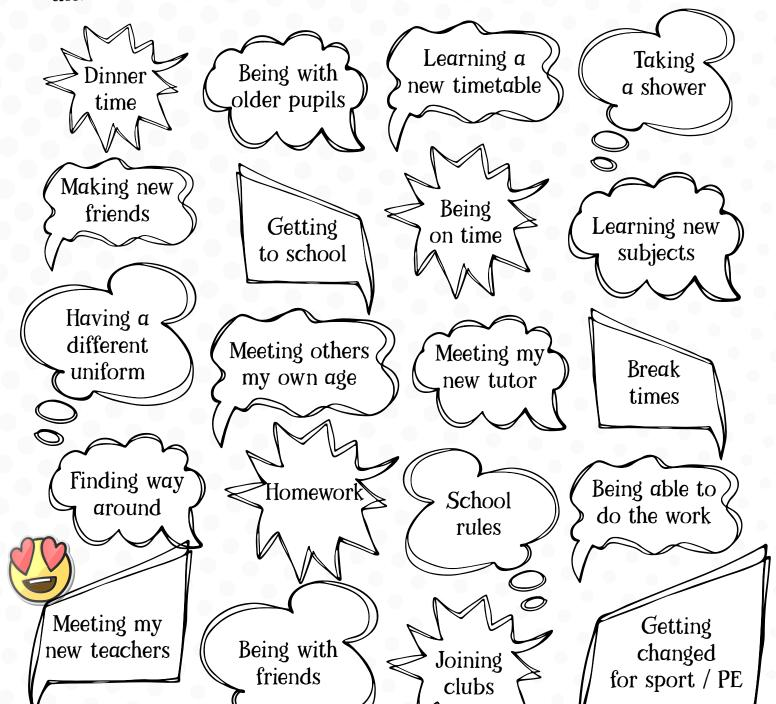





How do I feel about going to High School?

The topics below could be useful to think about when you think about changing school.

Use two different coloured highlighters or smiley faces. Highlight the phrases that I am looking forward to in one colour; use a different colour for those I am worried about. Or cut them out and stick them into the boxes on the next page.



If you have cut out the phrases from the previous page, paste them into the appropriate box.

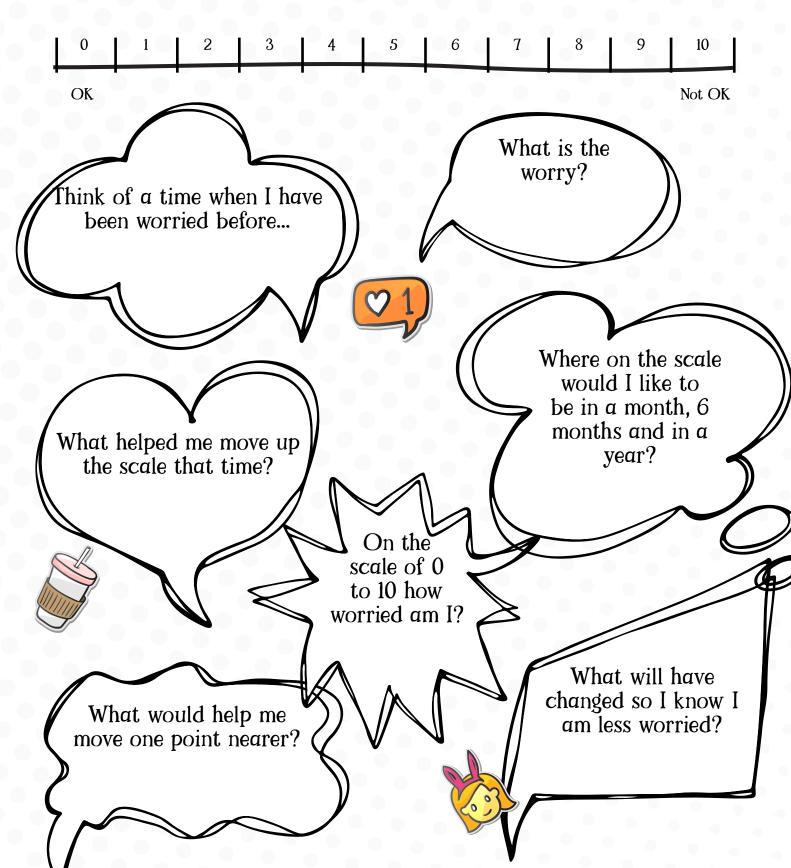




Think about something that worries me about

A positive way to support my worry

moving to High School.



My High School question sheet

High School:	Telephone:			
Address of School:_				
Questions about how the School works	Best way to find out	Answer		
What time does School start/finish?				
What times are breaktimes and lunch time?				
What sort of food is sold?				
How much do things cost?				
Where do students go at lunch time?				
What snacks can you buy?				
How much homework do you get?				
What happens if it isn't done?				
Where can I do my homework in my free time?				
What happens if I get into trouble? What are the punishments?				
Who's the best person to talk to if I am having problems?				



Finding my way around the building

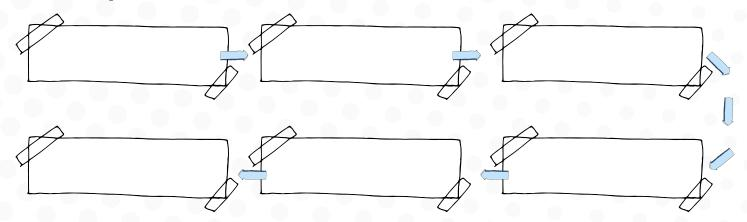
It can be difficult to find the way around a new building. Before I visit my High School, get a map of it. Mark the rooms in different colours.



I will highlight:

- My form room
- The library
- Different subject rooms e.g. English department, Science labs, Art department, IT Suite
- The canteen
- The toilets
- The Reception/ Main Office
- Student's entrance

Plan a route for my visit to school that will take me to some of the places marked on the map.



Draw my route on the map or make my own. Try and follow this route when I visit my school.





My route to school



Here are some questions that can be asked during my visits to my named High school.

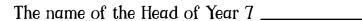
School Staff



The name of my form tutor _____

What do they do?_____

When can I see them?



What do they do?_____

When can I see them?



The name of the Head of Lower School _____

What do they do?_____

When can I see them?



s	there	anyone	else	who	might	help	me?_	
		U			3	1		

What is their name?

What do they do?

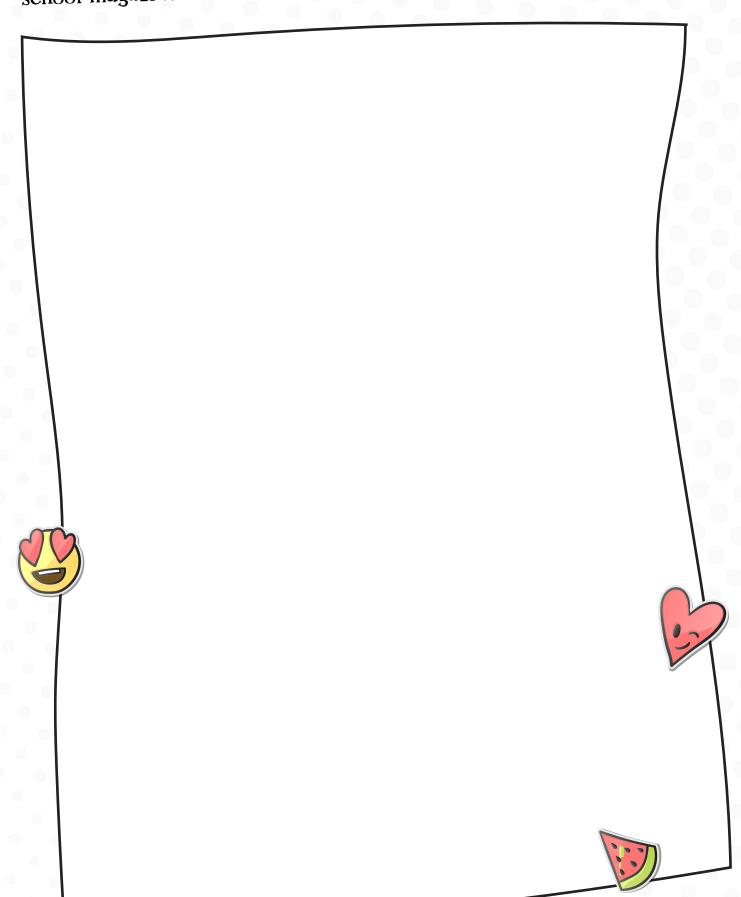
When can I see them?



My school uniform





Collect/draw a picture of my school uniform from the school magazine or the school website, stick it below:




My friendship cupcake recipe

Make a friendship cupcake recipe to share with your new friends. Think about 5 important qualities of a friend and make it into a perfect cupcake recipe!







Looking after Myself





Keeping fit

Get plenty of sleep.

Choose a day to do some physical exercise

Keeping clean

Shower or bath daily and don't forget to wash my hair!

Brush my teeth every morning and night.

Use deodorant daily, especially in the morning.

Change my underwear daily.



Looking smart

Brush my hair every day and have regular haircuts.

Make sure my uniform is clean the night before.

Look in the mirror to have a tidy check.

Clean my shoes every evening, so that they are ready for the next day!

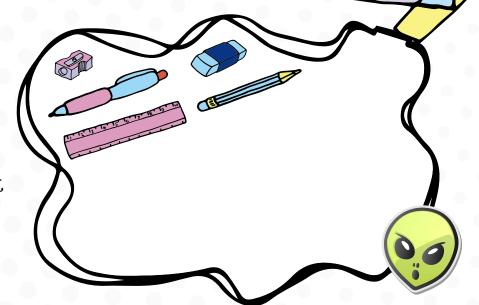




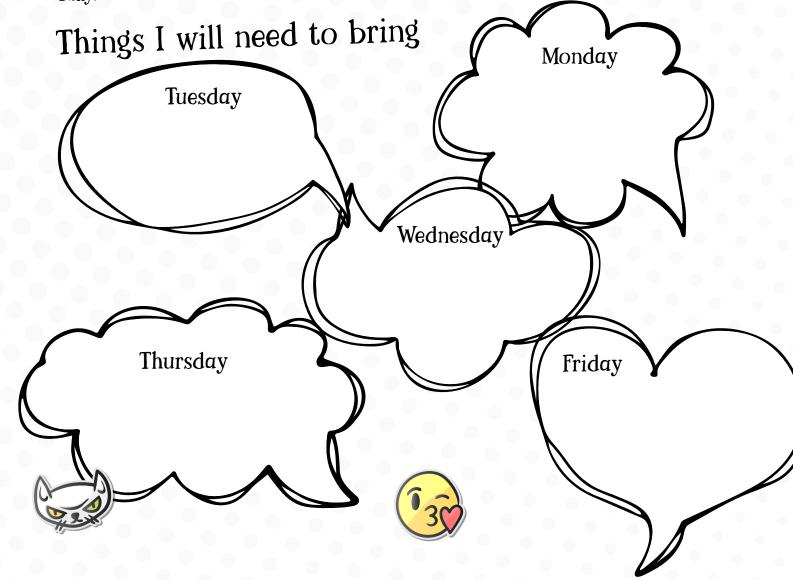
My School equipment

Things I need to bring every day

Every day I will need my writing equipment. Circle all the equipment I will need in my pencil case. Draw in anything else I might need.

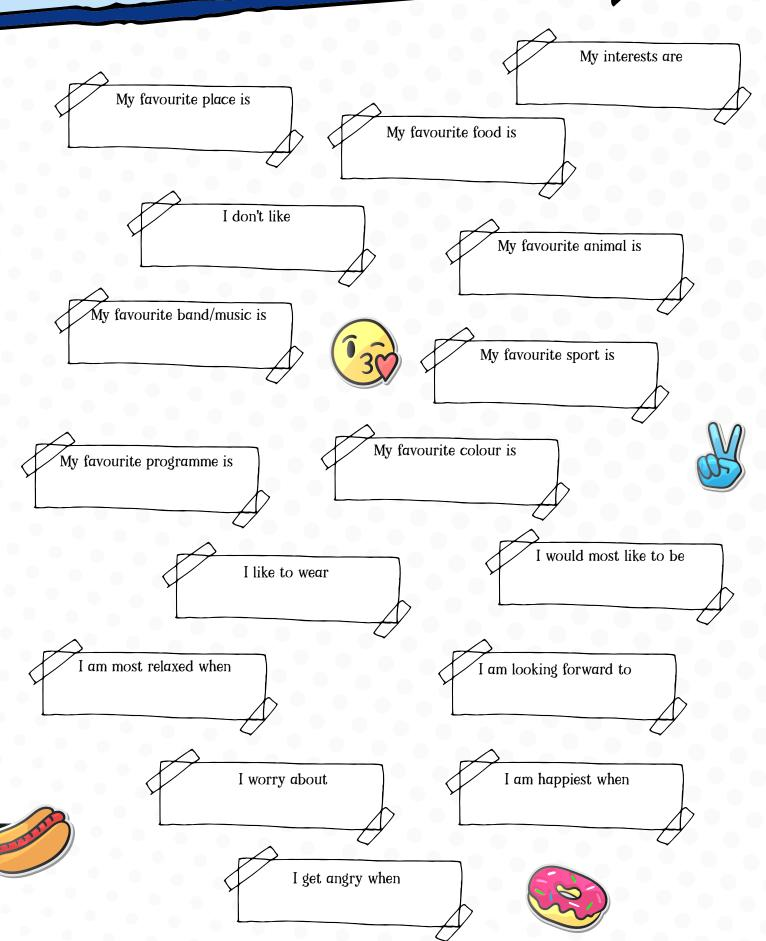


Some days I will need extra equipment. This will depend on the lessons that I have on that day. Looking at my timetable work out the additional equipment I will need daily.



How well do I know myself?






Vocabulary practice

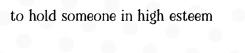
Choose the right word to match the definitions.





an opinion or recommendation you make about what someone should do 1. 2. to say you're sorry for something you said or did private or secret 3. someone who defends and supports you to have a different opinion from someone to say something nice about someone 6. information that's not meant to be shared with others 7. to stand behind or encourage others 8. understanding what someone feels 9.





to rely or have confidence in someone



10.

11.



How can I be a strong friend?



Here are some positive things friends do for each other to keep their friendship strong. Using the friendship cupcake recipe template make a friendship cupcake recipe.



Put myself in my friend's situation to understand what they're going through.





I can show my support for my friends just by listening when they want to share.



Don't forget that a compliment goes a long way! (Everyone likes to receive a compliment.) Compliment my friends on what I notice, it could be a new hairstyle, a good score on a test, a good football/netball skill. Be specific and keep it simple. Choose the right time to give the compliment they deserve.



Sharing secrets is a fun part of a friendship. It's hard to regain a friend's trust if I share their secrets.





Use uplifting statements like, "You can do this". "You have done that"...

When I consider whether I am being a good friend, I must always ask myself this question:

Am I treating my friend like I would want my friend to treat me?

Facts about bullying



Bullying

Is any behaviour by an individual or a group that deliberately harms another.

Can be physical or involve threats of physical harm.

Can be name-calling or spoken teasing.

Can be demanding money of things, or making someone do something they do not want to do.

Can involve excluding someone (deliberately leaving someone out of an activity, ignoring them etc.)

Is usually repeated over a period of time.

Takes place when one person or group has more power than the person or group being bullied.



Bullying is not

An accidental bump or jostle, in the school corridor, for example.

An argument with a friend.

A friend being nasty over something specific.

A one-off fight or argument.



Why do people bully?

Very few people who are happy with themselves bully others

Sometimes bullies have been bullied themselves - they are looking for someone to take their anger out on.

Sometimes bullies are jealous.

Bullying can make people feel strong, respected and powerful, but they often feel bad too.



What to do about bullying



What I can do if I am being bullied?

Keep being positive; say positive things about myself and other people.

Be proud of who I am and what I have become (we all belong to different groups and are all equally valuable).

Don't keep it to myself: Always tell someone- a teacher, a parent or another adult.

Think about the consequences of the different ways I might deal with bullying.

Some ways of dealing with it are:

- Ignoring it or staying relaxed, fogging (see next page)
- Being assertive: using my body language, eye-contact, tone of voice and assertive vocabulary.
- Remember why people bully?



Six good reasons to tell:

It is braver to tell than to hide it.

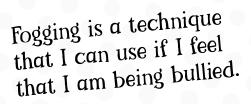
I have the right to live without the stress or fear of being bullied.

There is nothing embarrassing about being bullied- think how many people it happens to.

If I think there is something wrong with me, is it because the bullies have made me feel this way? This is a common effect of being bullied and IT IS NOT TRUE.

'Taking action' is better than doing nothing. Bullying does not say anything about ME.

It says a lot about the BULLY.
(For example: If you call me a hippopotamus does it mean that I am one?)



Fogging

The bully wants to see my reaction – don't give them that satisfaction.



Remind myself that the bully has said this to many other people - what they say tells us more about the bully than about me.

Use a normal bored-sounding voice.

Say something neutral:

"Yeah, whatever"

"maybe"

"If you say so"

"Ummm"

"Well, you could be right"

"Yes that's true, I do wear glasses"

Imagine a huge cloud of fog around me that swallows up insults so that they cannot affect me.



Stick with it. It might not work the first time.

Make sure my body language, tone of voice and the words I use all give the same message:

'I'm really not bothered by anything you say or do'



There are many people who could help you, but they won't know that you need help unless you tell them. Sometimes at school things may be difficult or may go wrong. These things could be small:

- not knowing what the homework is
- not being able to find your way around

Or could be bigger:

- getting into trouble
- finding the work hard.

Friends

Ask friends or other students if you don't know where to go. You can ask them what the homework was if you are not certain. They can also help you to work out new situations like going to the canteen.



Ask your teachers if you don't know what to do in class or for homework. They will also be able to help you if you have forgotten something or don't know where to go.

Carers at home

Carers at home will be able to help you plan and organise your equipment and homework. They will want to know if you have any problems. They will be able to help you work out the best person to ask if you have problems with work or may try and contact someone in school and ask them to help you.

Try and work out whom you would approach in these situations:

- You don't know where your next lesson is.
- You cannot read your homework notes.
- You have got into trouble for forgetting your course book several times.
- In the lesson you did not understand what the teacher wanted you to do.
- You have not got a pencil which is needed to complete your work.



Remember to ask for help